

# High Performance N to N Quarter Wave Stub Lightning Protector 5.2GHz to 18GHz



#### Features:

- Ideal for C, X, and Ku Band Applications
- **→ Low VSWR and Insertion Loss**
- **→** 60kA Surge Protection
- O-Ring Bulkhead Mount
- **→** Bi-directional Protection
- Rugged and Weatherproof

#### **RF Specifications**

→ Nominal Impedance 50Ω

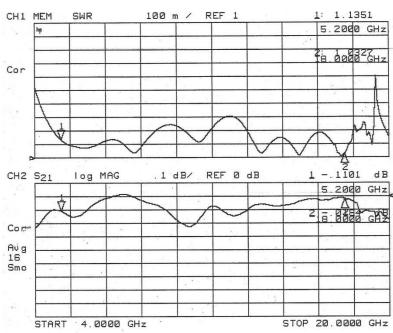
Frequency	VSWR	Loss (dB)
(GHz)	typ / max	typ / max
5.2 – 18.0	1.15 / 1.30	0.10 / 0.25

→ Return Loss (dB typ/min): 23.1/17.7

Frequency (GHz)	5.2	12	18
RF Power (Wcw)	375	200	150

## **Transient Specifications**

- Maximum Transient: 60 kA peak
  (1.2X50µs Voltage / 8X20µs Current waveform)
- Let Through (Vpeak/µJ): 1.2Vpeak/250nJ
  Input: 6kV/3kA Output: into 50Ω
- → MIL-STD-461 CS115 Let-through: 13.2Vpeak
- → MIL-STD-461 CS116 Let-through: 13.4Vpeak

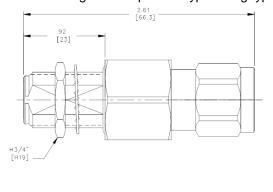


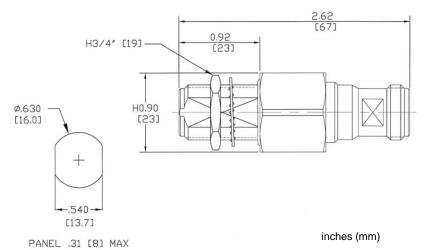
Typical VSWR and Insertion Loss



#### **Mechanical Specifications**

- Mounting/Grounding: φ.625 (15.9) bulkhead mount with environmental gasket. Grounding can also be via a bracket (PN: 750-0088-01) or wire lug to the bulkhead connector.
- → Weight: 0.27 pounds typ / 125 g typ





#### **Material and Finish**

Component	Material	Finish
Outer Parts	Brass	Nickel
Center Contact	BeCu	Gold
Insulator	PTFE	-
Gasket	SI Rubber	-

### **Environmental Specifications**

Temperature Range	-40°C to +90°C	
Salt Fog	MIL-STD-202 Method 101D / Condition B (35°C/96 hrs)	
Immersion	MIL-STD-202 Method 104A / Condition A (65°C to 25°C w/NaCl – 2 cycles)	
Moisture Resistance	MIL-STD-202 Method 106E (65°C/98% RH condensing/240 hrs)	
Temperature Shock	MIL-STD-202 Method 107D / Condition B-1 (25 cycles -65°C to +125°C)	
Life (Elevated Temperature)	MIL-STD-202 Method 108A / Condition A (96 hours at 100°C)	
Dust and Waterproof Rating	IEC529 IP68 (dust-tight and water proof 24 hrs / 1 m)	
Vibration	MIL-STD-202 Method 204D / Condition D (10Hz-2kHz 0.06"DA/20g)	
Mechanical Shock	MIL-STD-202 Method 213 / Condition A (50g/11ms ~24")	

#### **Part Number**

