



BD 10/10 M4 0,59kW (251320260)

GENERAL DATA



FAN DOUBLE INLET

MANUFACTURING FEATURES:

- · Galvanised steel sheet housing.
- Double inlet forward curved impeller in all models.

Turbine fiber reinforced glass sizes 7-7, 9-9, 10/10 and 12/12. Other models in galvanized sheet.

- Supplied with mounting feet (included in price).
- •Exclusive system Casals fixing motor and turbine fan by flexible arms silent blocks to avoid any vibration. Arms in compliance with ROHS regulations 2002/95 / EC (Restriction of Hazardous Substances in electrical and electronic equipment)
- •Closed motors specially designed Casals: extruded aluminum housing, all protected inside the terminal box on the motor IP 65 protection and motor with IP54 protection and Class F insulation standard voltages: 230V 50Hz in single phase and 230/400V 50Hz three-phase.
- •Single phase voltage controllable. Adjustable phase models suitable for inverter.

APPLICATIONS:

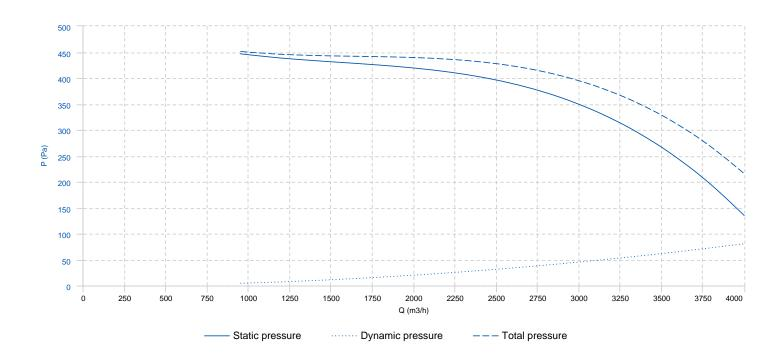
Designed for assembly in equipment:

- · Ventilation boxes and air handling units.
- Centrifugal heaters.
- Industrial and professional kitchen hoods.
- Maximum working temperature: 50°C.

UNDER REQUEST

- Impeller made of galvanized steel sheet.
- MBI assembled

PERFORMANCE CURVE







v4.10.3

^{*} While stocks last.



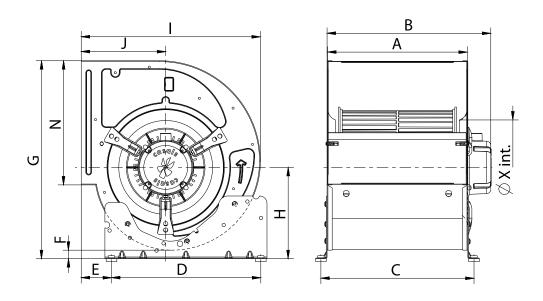


TECHNICAL DATA

Fan

RPM 1340		Approx. weight	22 kg		Max. Flow	4000 m3/h	
----------	--	----------------	-------	--	-----------	-----------	--

DIMENSIONS



Dimensions (mm)

А	329
F	20
N	291

B màx	384
G	464
X	220

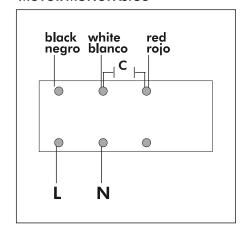
С	359
Н	214

D	350
1	420

Е	70,5
J	198

WIRING DIAGRAM

SINGLE PHASE MOTOR MOTOR MONOFÁSICO







v4.10.3

20/05/2019 11:08:46