















# NIVOROTA

ROTARY PADDLE LEVEL SWITCHES



OUR PROFESSION IS YOUR LEVEL

O U R P R O F E S S I O N

#### MAIN FEATURES

- Level switching of free flowing solids
- Cable or rod extended versions up to 3 m
- Automatic motor shutdown
- High temperature version
- IP 67 protection
- Dust-Ex certified version

## **APPLICATIONS**

- **Food industry:** sunflower, sunflower cod, coffee and, cacao powder, flour, sugar, etc.
- Chemical industry: plastic powders, granules, pellets
- Building industry: cement, sand, calcium powder, gypsum
- Energy industry: active soot, coal powder, fly ash

## GENERAL DESCRIPTION

The new NIVOROTA rotary paddle level switch series of well-known NIVELCO design can be used for detecting the level of lumpy or powdery materials and granules. Mounted to tanks, silos and hoppers it can monitor and control level, filling and emptying of stored materials such as stone, fly ash, sand, coal, feed, beet slice, etc. A small power electric motor drives the paddle which rotates freely in the absence of the material. When the paddle is immersed by the material reaching it, the motor will be switched off the same time triggering the output contact switch. When the material level drops the paddle runs free again, the motor is reactivated and the switch returns to its original state. The new series NIVOROTA E-700 & E-800 rotary paddle level switches provide all the advantageous features of the previous series in one unit. Dust Ex versions are available for use in hazardous environments.



### TYPE SELECTION

For appropriate model selection the following should be taken into consideration:

#### ■ Insertion length:

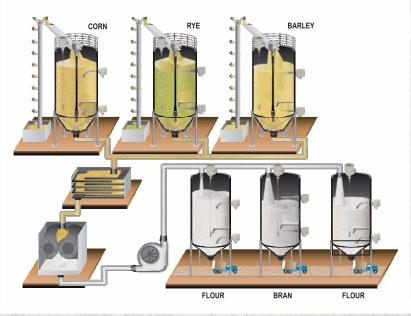
 Level switching application (low or high level switch) and the position of installation determine the insertion length.

#### ■ Number of vanes:

- Specific gravity and particle size of the material provides orientation for the number of vanes.
- Most commonly used is the stainless steel, single vane paddle. This paddle can be passed through the respective threaded connection.
- For lighter materials the use of 3-vane paddle is recommended.

#### **■** Flexible coupling:

Use if the shaft of the instrument has to be protected against falling materials.
 (rocks, larger lumpy materials)



#### Other considerations depending on the application:

NIVOROTA	E-700	E-800
Metal housing	•	-
Plastic housing	-	
Single vane paddle		
Multi-vane paddle		
Flexible coupling		
Cable extension		
DC power supply		
Dust Ex version		-
High temperature version		-
1" process connection		
1 1/2" process connection		
Torque adjustment		

Material	Density (kg/dm³)*
Wheat	0.4 – 0.5
Flour	0.6 – 0.8
Wood chip	0.3 – 0.4
Sawdust	0.3 – 0.35
Whiting	0.8 – 1
Lime hydrate dust	0.4 – 0.5
PVC dust	0.3 – 0.6
PVC granule	0.3 – 0.6
Sunflower corn	0.3 – 0.5
Sunflower cod	0.1 – 0.2
Feed	0.2 - 0.6
Ground paprika	0.8 – 1
* Informative data	

## TECHNICAL DATA

ТҮРЕ	NIVOROTA EK□-700/800 Normal type	NIVOROTA EH□–700 High temperature type	
Insertion length	Standard: 200	mm, max. 3 m	
Paddle material, number of vanes	Stainless steel DIN 1.4571	/ 1, 3; as per order code	
Rotation speed	≈ 1 rotati	on / min.	
Material of wetted parts	Stainless steel	DIN 1.4571	
Medium density (guidline value)	min. 0.1	kg / dm <sup>3</sup>	
Material of the sealing	NPR	FPM	
Medium temperature	EK-700: −20 °C +120 °C EK-800: −20 °C +80 °C	–20 °C +200 °C	
	Ex type: See special data for Ex certified models table		
Ambient temperature	–30 °C +60 °C		
Medium pressure	max. 0.3 MPa (3 bar)		
Output	microswitch: SPDT 250 VAC, 10 A, AC1		
Paddle-rotation / shutdown indication	Bi-colour (green/red) LED		
Process connection	1", 1½", as po	er order code	
Power supply	24 V AC, 24 V DC, 120 V A	.C, 230 V AC (+10% -15%)	
Power consumption	max. 4 \	/A (4W)	
Electrical connection	Cable gland: 2 pcs. plastic M20x1.5; for Ø612 mm cable, screw terminal for: 0.52.5 mm <sup>2</sup> wire cross section		
Electrical protection	Class I.		
Ingress protection	IP67		
Housing material	Paint coated aluminium or plastic (PBT) Paint coated aluminium		
Mass	1.7 kg, cable extension: 1.4 kg/m, coun	terweight: 1 kg, rod extension: 1.6 kg/m	

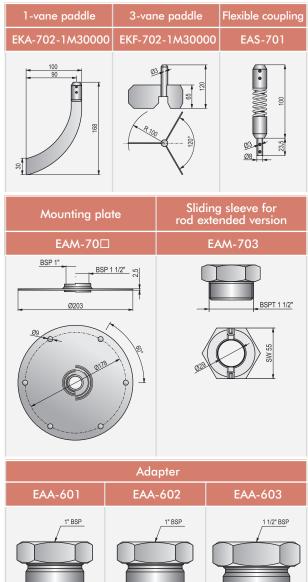
## SPECIAL DATA FOR EX CERTIFIED MODELS

Protection type		tD					
Ex marking		ATEX 🔂 II 1/2 D Ex +b IIIC T_ °C IP67					
Electrical connection		2 pcs. steel M20x1.5 cable glands for Ø 8 13 mm cable					
Temperature data		Normal type High temperature type					
Temperature class	T85 °C	T100 °C	T135 °C	T85 °C	T100 °C	T135 °C	T200 °C
Medium temperature	85 °C	100 °C	120 °C	85 °C	100 °C	120 °C	200 °C
Ambient temperature	65 °C	65 °C	50 °C	65 °C	65 °C	65 °C	65 °C
Max. surface temperature	85 °C	100 °C	120 °C	85 °C	100 °C	120 °C	200 °C
Waiting time for opening the cover	30 min.	20 min.	5 min.	30 min.	20 min.	5 min.	0 min.

## **OPERATION MODES**

Power supply	Status LED	Output microswitch	Paddle
ON	Green	5 — 6 De-Energised	Rotate
ON	Red	5 — 6 Energised	Not rotate
OFF	Dark	5 — 6 De-Energised	Not rotate






E

0

U

≯




1 1/2" NPT

1 1/2" BSP

## **DIMENSIONS**

Standard version				
1-vane paddle	1-vane paddle with flexible coupling	3-vane paddle		
EK□-□02-□	EK□-□03-□	EKF-□02-□		
BSPT 11/2"  90  002	BSPT 11/2 BSPT 1	90 85 11/2"		

Cable extended version with counterweight		
1-vane paddle	3-vane paddle	
EKK-□□□-□	EKL-□□□-□	
82 28 82 82 82 82 82 83 84 84 85 85 86 86 86 86 86 86 86 86 86 86 86 86 86	88PT 11/2" 1 8	



w.nivelco.com



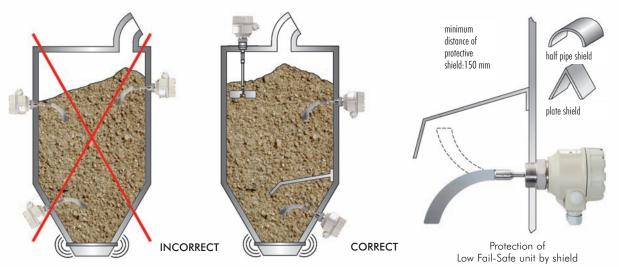




## MOUNTING

┐ӀѴ≡∟⊏<mark>□</mark>

The unit should be protected from strong material inflow by appropriate selection of the installation place or by using an overhead protective shield. When the instrument is mounted on the side of the tank, coning or arching of the material should be considered. The device should be screwed in into a 1" or 1 ½" screw, the single vane paddle will pass through the 1", or 1 ½" hole. If the hole is even wider or other considerations warrant it the suitable mounting plates can be used. Adjust the position of the torque spring according to the density of the material (for higher density higher torque setting should be used). If insertion length should be customized for any technological reason, optional sliding sleeve can be used for rod extended versions, or cutting the cable to the needed length can be performed in case of cable extended versions. The counterweight provides taut state for the cable and prevent that the paddle may 'shin up' to the medium surface.



## ORDER CODES (NOT ALL COMBINATIONS AVAILABLE)

## NIVOROTA rotary paddle level switches

Туре	Code	Housing	Code
Normal	K	Aluminium	7
High temperature	Н	Plastic (2)(3)	8

NIVOROTA E - (1)

Version / Paddle / Process connection(4)	Code
Standard / 1-vane paddle / 1" BSPT	Α
Standard / 1-vane paddle / 1 1/2" BSPT	Н
Cable extended / 1-vane paddle / 1 1/2" BSPT	K
Rod extended / 1-vane paddle / 1 ½" BSPT	R
Standard / 3-vane paddle / 1 ½" BSPT	F
Cable extended / 3-vane paddle / 1 1/2" BSPT	L

Insertion leng	Code	
Standard	0.2 m	02
	0.3 m	03
Rod extended version	:	:
	3 m	30
	1 m	10
Cable extended version	2 m	20
	3 m	30

Output / Ex	Code
230V AC	1
120V AC	2
24V AC	3
24V DC	4
230V AC / Ex	5
120V AC / Ex	6
24V AC / Ex	7
24V DC / Ex	8

- (1) The order code of an ex version should end in "Ex"
- (2) Not available in high temperature type
- (3) Ex version is not available
- (4) Different combinations are avaliable on special orders

## **ACCESSORIES**

E A M - / U	
Mounting accessories	Code
1" female nut / (1.4571)	1
1 ½" female nut / (1.4571)	2
Sliding sleeve for rod extended version (1.4571)	3
Mounting plate, 1" hole (1.4571)	4
Mounting plate, 1" hole (carbon steel)	5
Mounting plate, 1 ½" hole (1.4571)	6
Mounting plate, 1 1/2" hole (carbon steel)	7

Paddles (1.45/1 stainless steel)	
Name	Code
1-vane paddle	EKA-702-1M30000
3-vane paddle	EKF-702-1M30000
Adapters (1.4571 stainless steel)	
Name	Code
1" BSP → 1 ½" BSP	EAA-601
1" BSP → 1 ½" NPT	EAA-602
1 ½" BSP → 2" BSP	EAA-603

Other accessories	
Name	Code
Counterweight	EAW-701
Flexible coupling	EAS-701
Split pin (3x20)	4cesp3x20ykoy
Mounting plate sealing	EAM-704-1M-003